# Accuride

# **ASCENT/CBLIFT-0019/OPTIONAL KITS**

VESA Fixed Bracket Kit P/N 2990-9777-BE

Additional Weight Pack P/N 2990-9774-BE

Weight Extension Plate Kit P/N 2990-9775-BE

VESA Tilt Bracket Kit P/N 2990-9776-BE

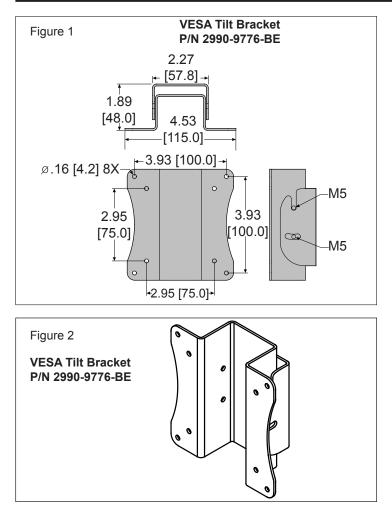
**Applications:** These bracket kits provide the means to attach a screen to the Ascent. The additional weight pack and weight extension plate kits are used to add counterbalancing weight to ensure proper movement.

**VESA Fixed Bracket Installation VESA Fixed Bracket** Figure 1 P/N 2990-9777-BE .39 [10.0] 3.93 [100.0] Ø.16 [4.2] 8X 0 2.95 2.68 3.93 [68.0] [100.0] [75.0] 0 Ø.20 [5.2] 2X--2.95 [75.0] .079 [2.0] 0 Figure 2 0 VESA Fixed Bracket P/N 2990-9777-BE 0 0 0 0 0 0 Figure 3

Figure 4

Attach screen to bracket using four M4 X 8 screws as shown in Figure 4.

## **VESA Tilt Bracket Installation**



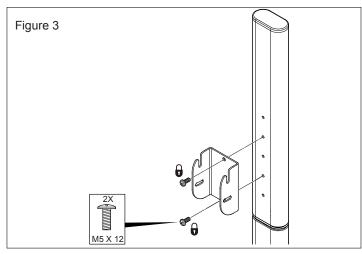


2X

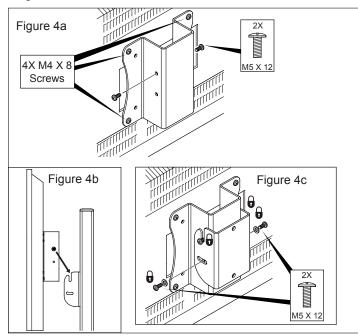
M5 X 12

A

or 🔒



Attach bracket to Ascent with 2 M5 X 12 screws as shown in Figure 3.



Attach bracket to screen with four M4 X 8 screws. Insert two M5 X 12 screws into the bracket, one on each side (Figure 4A). The M5 X 12 screws support the screen by resting in the slots on the lift bracket (Figure 4B). Insert two M5 X 12 screws into the slotted holes, adjust the tilt angle as desired and secure the bracket position (Figure 4C). This bracket allows screens to vertically tilt up to  $18^{\circ}$ .

#### **Counterbalance Weight Installation**

Weight plates are installed to counterbalance the weight of the television/screen.

The Ascent CBLIFT-0019 comes with one weight pack, which includes 10 units @ 3.88 oz. [110 gm] each, totalling 2.43 lbs. [1.1 kgs.]. See chart to determine the potential number of weight packs required for your specific installation. Additional optional weight packs may be ordered separately.

If more than two weight packs are required, order the Weight Extension Plate Kit (P/N 2990-9775-BE).

- Important: Inadequate weight may cause the unit to lift too quickly. Too much weight will override the spring-action movement.
- Note: Bracket and extension plate weights are accounted for within the calculations in the chart.

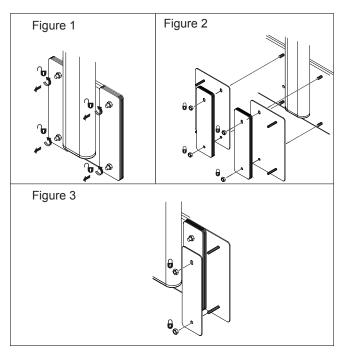
Screen Weight	No Bracket	Fixed Bracket	Tilt Bracket
Min. Weight*	6.61 lbs. 3kgs.	5.73 lbs. 2.6 kgs.	5.51 lbs. 2.5kgs.
Additional Weight Packs Recommended			
5.51–7.72 lbs. [2.5–3.5 kgs.]	3	3	3
7.72–8.82 lbs. [3.5–4.0 kgs.]	3	3	2
8.82–11.0 lbs. [4.0–5.0 kgs.]	2	2	2
11.0–12.12 lbs. [5.0–5.5 kgs.]	1	1	1
12.12–13.2 lbs. [5.5–6.0 kgs.]	1	1	0
13.2–14.5 lbs. [6.0–6.6 kgs.]	0	0	0
Max	imum Weight <sup>*</sup>	** 14.5 lbs. /6.6 k	gs.

\* Weights less than this may not provide enough counterbalance for the mechanism and could cause rapid movement that may damage the unit or the installed item.

\*\* Weights above this may override the spring-action on the lift, requiring manual movement.

#### **Installing Weights**

Remove nuts (Figure 1), add weight plates, and secure nuts (Figure 2). Fully close the Ascent and then press to release to test the counterbalancing. Add or remove one plate at a time to test movement. Adding more than two weight packs requires the Weight Extension Plate Kit. To install the extension plate, remove nuts and weights, install extension plates, replace weights, and secure (Figure 3). Add weights as required and test after each addition.



#### **Optional Kits**

Additional Weight Pack (3.88 oz. x10 Plates): P/N 2990-9774-BE

Weight Extension Plate Kit: P/N 2990-9775-BE (required if more than two weights packs used)

VESA Tilt Bracket (fasteners included): P/N 2990-9776-BE

VESA Fixed Bracket Kit (fasteners included): P/N 2990-9777-BE

### **Specifications**

Optional kits: Cold rolled steel

**RoHS** Compliant

**NOTE:** Specifications, materials, prices, terms, and delivery are subject to change without notice.



ACCURIDE INTERNATIONAL INC. 12311 Shoemaker Avenue Santa Fe Springs, CA 90670 TEL (562) 903-0200 FAX (562) 903-0208 www.accuride.com Manufacturing, Engineering, and Sales United States • Germany • Japan • Mexico • United Kingdom • China

Copyright 2009 Accuride International Inc. 3700-9530(1218)-MK136-R1-1109