

## **MODEL 3832EHDSC**

Heavy-Duty Self-Closing
Holds drawers in a closed positio
Vertical Cam Adjustment
Optional Rear Face Frame Bracket Kit

APPLICATIONS: Use when a stronger self-closing/stay closed action is required such as in mobile storage carts, vehicular applications, or other portable storage units. Not intended for lateral file\* drawer applications. This product is covered by U.S. (6,145,945) and various foreign patents issued and/or pending.

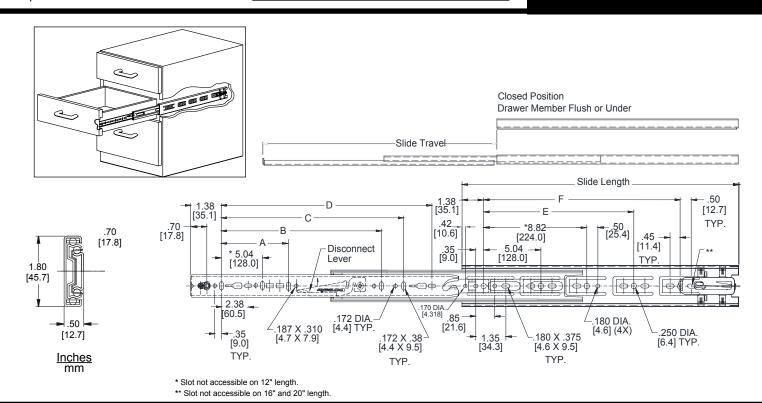
# 3832EHDSC QUICK REFERENCE

Side space: 1/2" + 1/32" x 2

Length: 12"-28"

Overall slide dimensions: 1.80" x 1/2"

Load Rating: 100 lbs. ◆



Finishes Clear zinc (C), black electroplate (CB), or

white electrocoat (EW).

Load 100 lbs. [45 kg] per pair •

**Lengths** 12"–28" [300 mm–700 mm] **Detent Force** 6-9 lb. [2.7–4.1 kg.] per slide

**Side Space** .50" (+ .031-0.00)[12.7 mm] (+ 0.8 -0.0)

Travel Full extension (See chart)

Height 1.80" [45.7 mm]

**Disconnect** Handed lever disconnect

Mounting Side; optional rear brackets for face frame

mounting

Features Drawer member vertical cam

adjustment. Silenced open and closed. Self-close and stay closed action eliminates bounce back and

drawer creep.

Part Number	Slide Length	Slide Travel	Α	В	С	D	E	F	G
3832-C12EHDSC	11.81 [300]	11.25 [286]					9.09 [231]		
3832-C14EHDSC	13.78 [350]	14.00 [356]					11.06 [281]		
3832-C16EHDSC	15.75 [400]	16.00 [406]					13.03 [331]	11.34 [288]	
3832-C18EHDSC	17.72 [450]	18.00 [457]			12.60 [320]		14.99 [381]	12.60 [320]	
3832-C20EHDSC	19.69 [500]	20.00 [508]					16.96 [431]	15.12 [384]	
3832-C22EHDSC	21.65 [550]	22.00 [559]			16.38 [416]		18.93 [481]	16.38 [416]	
3832-C24EHDSC	23.62 [600]	24.00 [610]	8.82 [224]		16.38 [416]		20.90 [531]	13.86 [352]	18.90 [480]
3832-C26EHDSC	25.59 [650]	26.00 [660]	8.82 [224]		16.38 [416]	21.42 [544]	22.87 [581]	13.86 [352]	20.16 [512]
3832-C28EHDSC	27.56 [700]	28.00 [711]	8.82 [224]	11.34 [288]	16.38 [416]	21.42 [544]	24.84 [631]	13.86 [352]	21.42 [554]

NOTE: Drawer width should not exceed slide length.

NOTE: For optimal performance, make drawer 1-1/16" [27.0 mm] less than cabinet opening.

NOTE: Slides may not function properly if side space is less than .50" [12.7 mm].

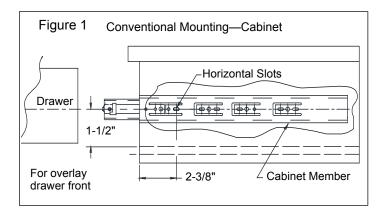
- A lateral file drawer is wider than it is deep.
- Load rating based on 18" slides mounted in a 24" wide drawer.

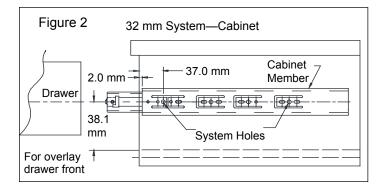
#### **Drawer Box Preparation**

- 1. Drawer box width should not exceed slide length.
- Slides will not function properly if side space is less than .50" [12.7 mm]. For optimum performance, construct drawer 1-1/16" [27.0 mm] smaller than cabinet opening.

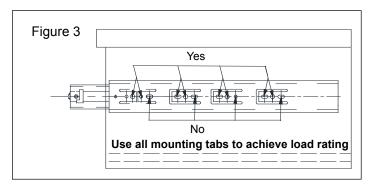
#### **Cabinet Member Installation**

- 1. Overlay drawer front:
  - Conventional mounting, see Figure 1.
  - 32 mm system mounting, see Figure 2.
- Inset drawer front: slide setback is the thickness of the drawer front plus 1/8" [3.2 mm].



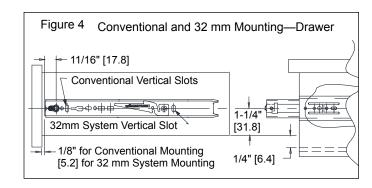


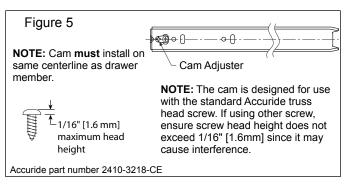
Use only the 32 mm system holes or the wood screw holes located at the tip of the breathing tabs. Do not use any other holes on the cabinet member for mounting (Figure 3).



### **Drawer Member Installation**

- 4. See Figure 4 for drawer member setback.
- Install the drawer member with a screw through the cam adjuster and a screw through a hole or slot at the rear (Figure 5).



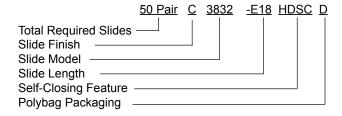


#### **Drawer Insertion and Adjustment**

- Make sure the ball bearing retainers in the cabinet member are fully forward. Install drawer into cabinet.
   Push the drawer in until completely closed; the Self-Close mechanism will click and engage. Cycle the drawer two or three times.
- To adjust the drawer front position, open the drawer and rotate the cam with a Phillips or Pozi screwdriver to adjust the vertical position of the drawer. Total vertical adjustment is 1/8" [3.2 mm]; +/- 1/16" [1.6 mm] from center up and down.
- Install additional set screws to secure. Install drawer pulls or knobs.

#### Slide Ordering Information

Complete your slide order for Accuride models 3832EHDSC by specifying the following:



## **Packaging**

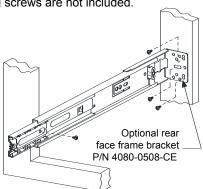
**Distributor (D) Pack:** All lengths are packaged 10 pair per box. Polybag includes one pair of slides with mounting screws.

**Bulk (P) Pack:** All lengths are packaged 10 pair per box. Slides and screws are ordered and packaged separately.

Rear face frame brackets for face frame mounting are ordered as a kit or in bulk. Brackets are available in clear zinc finish only. Mounting screws are not included.

To order **kit**, specify P/N 4180-0752-XE. Each kit contains: 2 rear brackets, and installation instructions. Order 1 kit per pair of slides.

For **bulk**, specify P/N 4080-0508-CE, which contains 2 rear brackets per pair of slides.



## **Specifications**

Slide members and ball retainers: Cold rolled steel

Ball bearings: Carburized steel/acetal polymer.

All finishes are RoHS compliant.

**NOTE:** Specifications, materials, prices, terms, and delivery are subject to change without notice.



ACCURIDE INTERNATIONAL INC.

12311 Shoemaker Avenue Santa Fe Springs, CA 90670

TEL (562) 903-0200 FAX (562) 903-0208

www.accuride.com

Manufacturing, Engineering, and Sales

United States • Germany • Japan • Mexico • United Kingdom • China

Copyright © 2003 Accuride International Inc. 3700-9467(1112)-MK095-R9-0816