

ECLIPSE

MODEL 3135EC

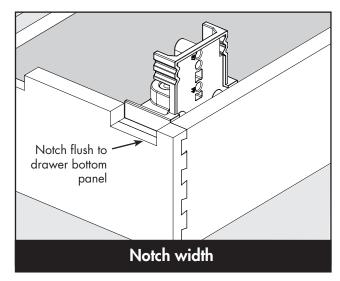
JIG GUIDE

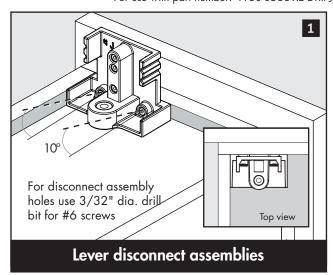
Drill locations for:

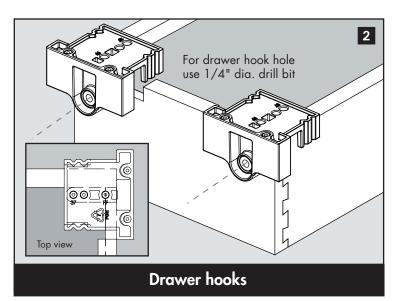
- 1 Lever disconnect assemblies
- 2 Drawer hooks
- 3 Front face frame hole
- 4 Front side mount (37 mm)

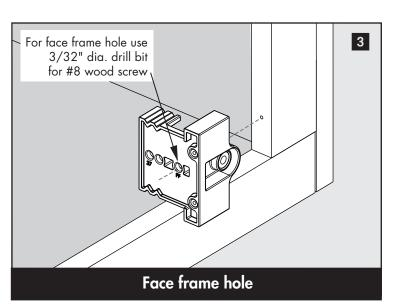
Accuride recommends the use of the drill bit in the optional Accuride tool kit (PN 4180-0603-XE) to control drill depth when drilling.

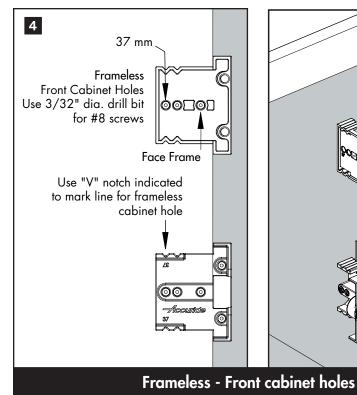
For use with part number: 4180-0568-XE Drill Jig.

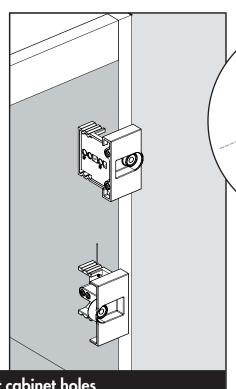


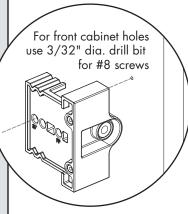














www.accuride.com

General information: 562-903-0200 Tech Support: 562-903-0389