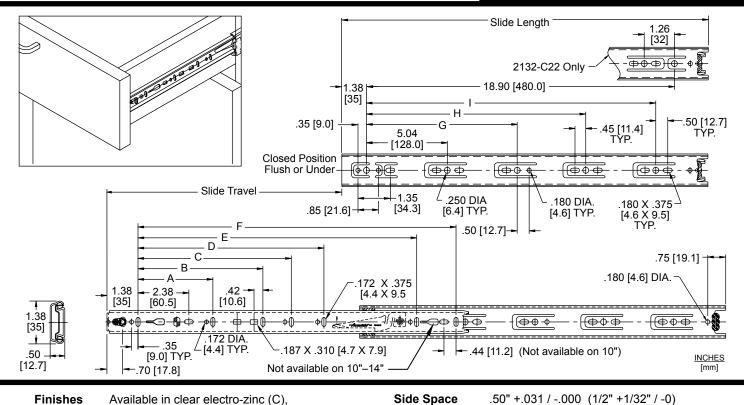


DRAWER ADJUST 3/4 Extension Slide 75 lb.\* [34 kg] Capacity Optional Face Frame Mounting Vertical Drawer Adjustment Cam **APPLICATIONS:** For use in medium duty box drawers, store fixtures, residential and institutional furniture, and laboratory furniture. Use for side mount only. This product is covered by U.S. (6,145,945) and various foreign patents issued and/or pending.

# <u>2132C</u> **QUICK REFERENCE**

Total necessary side space: .50" +.031 x 2 Length: 10"-28" Overall slide dimensions: .50" x 1.38" Minimum drawer height: 1.38" Load rating: 75 lbs.\*



Available in clear electro-zinc (C), **Finishes** 

or black zinc (CB)

Lengths

Even lengths 10"-28" [250 mm-700 mm]

Mounting

Movement Steel ball bearings **Travel** 3/4 extension

75 lbs.\* [34 kg] per pair Also Drawer member vertical cam adjustment, Load lever disconnect, positive stop, hold-in Height 1.38" [35.0 mm] detent, silenced in and out.

**Side Space** 

[12.7 mm +.8 / -0.0]

Side, optional face frame brackets

Part Number	Slide Length	Slide Travel	Α	В	С	D	E	F	G	Н	ı
2132-C10	9.84 [250]	6.42 [163]	3.78 [96.0]					7.56 [192.0]			
2132-C12	11.81 [300]	8.08 [205]	3.78 [96.0]					9.53 [242.0]	8.82 [224.0]		
2132-C14	13.78 [350]	10.25 [260]	5.04 [128.0]					11.50 [292.0]	8.82 [224.0]		
2132-C16	15.75 [400]	11.05 [281]	5.04 [128.0]					13.47 [342.0]	8.82 [224.0]		12.60 [320.0]
2132-C18	17.72 [450]	13.02 [331]	5.04 [128.0]	8.82 [224.0]				15.43 [392.0]	8.82 [224.0]		13.86 [352.0]
2132-C20	19.69 [500]	14.79 [376]	5.04 [128.0]	8.82 [224.0]				17.40 [442.0]	8.82 [224.0]		16.38 [416.0]
2132-C22	21.65 [550]	16.34 [415]	5.04 [128.0]	8.82 [224.0]	12.60 [320.0]			19.37 [492.0]	8.82 [224.0]	13.86 [352.0]	See Above
2132-C24	23.62 [600]	17.74 [451]	5.04 [128.0]	8.82 [224.0]	12.60 [320.0]			21.34 [542.0]	8.82 [224.0]	13.86 [352.0]	18.90 [480.0]
2132-C26	25.59 [650]	19.20 [488]	5.04 [128.0]	8.82 [224.0]	12.60 [320.0]	16.38 [416.0]	21.42 [544.0]	23.31 [592.0]	8.82 [224.0]	13.86 [352.0]	21.42 [544.0]
2132-C28	27.56 [700]	20.70 [526]	5.04 [128.0]	8.82 [224.0]	11.34 [288.0]	16.38 [416.0]		25.28 [642.0]	8.82 [224.0]	13.86 [352.0]	21.42 [544.0]

<sup>\*</sup> Load rating based on an 18" slide in a 16" wide drawer cycled 50,000 times.

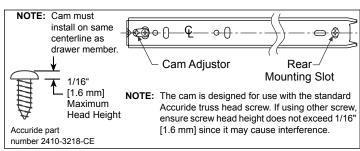
#### **Installation Instructions**

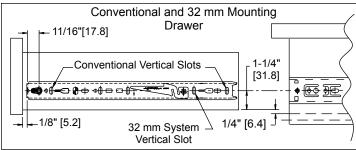
#### **Install Cabinet Member**

- 1. Separate slide members by lifting up the disconnect lever and pulling apart members.
- Install cabinet (large) member first. For applications with an overlay drawer front, refer to figure 1 for conventional mounting and figure 2 for 32 mm system mounting. For applications with an inset drawer front, set the slide back the thickness of the drawer front plus 1/8" [3.2 mm].

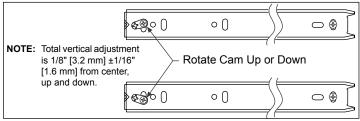
#### **Install Drawer Member**

3. Install the drawer member with a screw through the cam adjuster and through a hole or slot at the rear.

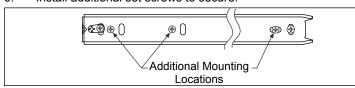




- Make sure the ball bearing retainers in the cabinet side are fully forward. Install drawer into cabinet. Close the drawer.
- Open the drawer and rotate the cam with a Phillips or Pozi screwdriver to vertically position the drawer in relation to the cabinet.



Install additional set screws to secure.



### **Slide Ordering Instructions**

Complete your slide order for Accuride model 2132C by specifying the following:

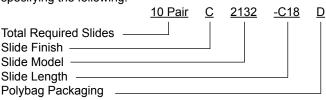
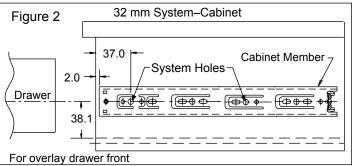


Figure 1 Conventional Mounting–Cabinet

2-3/8" Horizontal Slots

Cabinet Member 

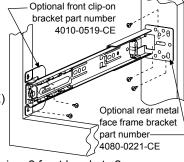
For overlay drawer front



#### **Optional Face Frame Brackets**

Face frame brackets are ordered as a **kit** or in **bulk**. Brackets are available in clear zinc finish only. Mounting screws are not included.

For **bulk**, order 2 front brackets (P/N 4010-0519-CE) and 2 rear brackets (P/N 4080-0221-CE) per pair of slides. To order **kits**, specify part number



4180-0321-XE. Each kit contains: 2 front brackets 2 rear brackets, and installation instructions. Order 1 kit per pair of slides.

## **Packaging**

**Distributor (D) Pack:** All lengths are packaged 10 pair per box. Available in clear zinc (C) only. Polybag includes one pair of slides with mounting screws.

**Bulk (P) Pack:** All lengths are packaged 10 pair per box. Available in clear zinc (C) and black zinc (CB). Slides and screws are ordered and packaged separately.

#### **Specifications**

Slide members and ball retainers: Cold rolled steel Ball bearings: Carburized steel/acetal polymer

RoHS compliant

**NOTE:** Specifications, materials, prices, terms, and delivery are subject to change without notice.

# -Accuride

ACCURIDE INTERNATIONAL INC.

12311 Shoemaker Avenue Santa Fe Springs, CA 90670

TEL (562) 903-0200 FAX (562) 903-0208

www.accuride.com

Manufacturing, Engineering, and Sales

United States • Germany • Japan • Mexico • United Kingdom • China

Copyright © 2007 Accuride International Inc. 3700-9392(9391)-MK049-R15-1014