

MODEL 2037-A **÷Cam**

DRAWE

Box Drawer Slide 50 lb. [23 kg.] Capacity* Vertical Cam Adjustment APPLICATIONS: Suitable for box drawers in residential or institutional furniture such as desks or credenzas where a 3/4 extension slide is required. This product is covered by U.S. and various foreign patents issued and/or pending.

2037-A QUICK REFERENCE

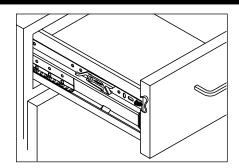
Side Space: (1/2" + 1/32") x 2

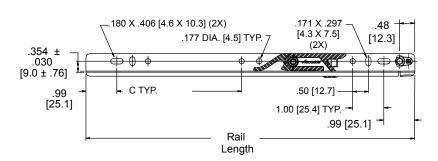
Length: 12"-28"

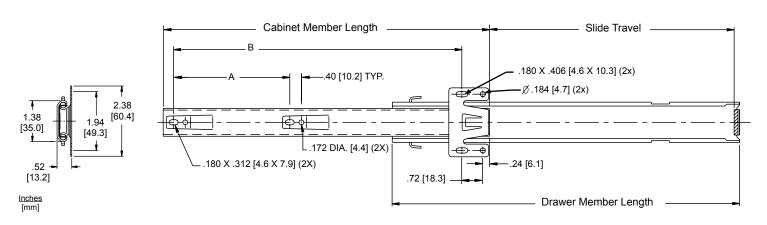
Overall Slide Dimensions: .52" x 2-1/2"

Minimum Drawer Height: 2.5"

Load Rating: 50 lbs.*







Finishes: Clear electro-zinc (C) or black zinc (CB)

Lengths: 12"–28" [302 mm–705 mm] **Height:** 2-1/2" [63.5 mm] (including rail)

Travel: 3/4 length of slide

Side Space: 1/2" + 1/32" / - .00 [12.7 mm +0.8 mm / -0.0]

Mounting: Handed rail with cam adjustment

Hardware: #8 pan head screws

Load Rating: 50 lb. [23 kg.] capacity*

Movement: Polymer ball bearings

Disconnect: Rail

Also: Positive stop, unhanded, silenced in and out

stops.

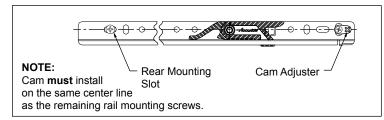
Slide Part Number	Drawer Member Length	Slide Travel	Cabinet Member Length	A	В	Rail Length	С
2037-A12	11.88 [301.8]	8.00 [203.2]	10.00 [254.0]		8.68 [220.5]	10.54 [267.7]	4.00 [101.6]
2037-A14	13.88 [352.6]	10.00 [254.0]	12.00 [304.8]		10.68 [271.3]	10.54 [267.7]	4.00 [101.6]
2037-A16	15.88 [403.4]	12.00 [304.8]	12.00 [304.8]		10.68 [271.3]	13.06 [331.7]	4.00 [101.6]
2037-A18	17.88 [454.2]	14.00 [355.6]	12.00 [304.8]		10.68 [271.3]	13.06 [331.7]	4.00 [101.6]
2037-A20	19.88	16.00	16.00	7.00	14.68	16.84	4.00
	[505.0]	[406.4]	[406.4]	[177.8]	[372.9]	[427.7]	[101.6]
2037-A22	21.88	18.00	16.00	7.00	14.68	20.62	7.00
	[555.8]	[457.2]	[406.4]	[177.8]	[372.9]	[523.8]	[177.8]
2037-A24	23.88	19.00	16.00	7.00	14.68	20.62	7.00
	[606.6]	[482.6]	[406.4]	[177.8]	[372.9]	[523.8]	[177.8]
2037-A26	25.88	20.00	18.00	7.00	16.68	24.40	7.00
	[657.4]	[508.0]	[457.2]	[177.8]	[423.7]	[619.8]	[177.8]
2037-A28	27.75	21.00	18.00	7.00	16.68	24.40	7.00
	[704.9]	[533.4]	[457.2]	[177.8]	[423.7]	[619.8]	[177.8]

Load rating based on an 18" slide on a 12" wide drawer cycled 50,000 times.

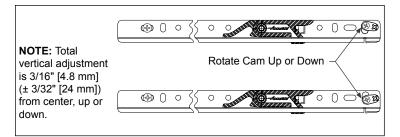
Installation Instructions

- Install cabinet (small) members into cabinet and secure with #8 screws through the front mounting bracket and rear mounting tab. Be sure slides are parallel.
- Install drawer mounting rail to drawer using #8 screws through the cam adjuster and through a hole or slot at the rear. See Figure 1.

NOTE: The cam screw must install on the same center line as the remaining rail mounting screws. This eliminates any additional measuring and marking, and maximizes adjustment range.



- Connect drawer to extended slide members by lowering the drawer onto the slides so the rail rests on top of the slide members approximately 1" from the front. Pull both slides forward until the rail latch locks securely into each slide.
- Open the drawer and rotate the cam with a Phillips or Pozi screwdriver to vertically position the drawer front in relation to the cabinet.



 IMPORTANT: After all adjustments are made, secure rail with additional mounting screws.



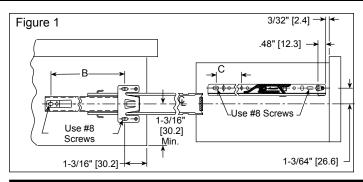
Rail Information

Rails are ordered based on the slide length. Refer to the chart below for corresponding rail part numbers. For example, an 18" slide will use rail part numbers 7156-1518-CL and 7156-1518-CR.

2037A Handed Rails						
Rail Part Numbers	Fits Slide Length	Rail Length	С			
7156-1214-XL & 7156-1214-XR	12"–14"	10.54 [267.7]	4.00 [101.6]			
7156-1518-XL & 7156-1518-XR	15"–18"	13.06 [331.7]	4.00 [101.6]			
7156-1921-XL & 7156-1921-XR	19"–21"	16.84 [427.7]	4.00 [101.6]			
7156-2225-XL & 7156-2225-XR	22"–25"	20.62 [523.8]	7.00 [177.8]			
7156-2628-XL & 7156-2628-XR	26"–28"	24.40 [619.8]	7.00 [177.8]			

X = C for zinc finish; or B for black finish

For the most current technical information visit www.accuride.com.



Ordering Information

Complete your order for Accuride Model 2037-A by specifying the following.

	<u>10 Pair C 2037 -A16 D</u>
Total Slides Required ———	
Slide Finish	
Slide Model ————	
Slide Length —	
Optional Polybag Packaging (Inc	cludes rails) ————

Complete your order for rails by specifying the following:

Total Rails Required
Handed Rail Part Number

10 each 7156-1518 -CR (Right hand)
-CR (Right hand)

(For zinc finish specify C. For black finish specify B.) (For left hand rail specify L. For right hand rail specify R.)

Packaging

Rail Finish/Rail Hand

Distributor (D) Pack: Polybag packaging includes one pair of slides, rails, and mounting screws.

Slide lengths 12"–22" are packaged 10 pair per box. Slide lengths 24"–28" are packaged 5 pair per box.

Bulk (P) Pack: Slides, rails, and screws are ordered and packed separate.

Slide lengths 12"–22" are packaged 25 pair per box. Slide lengths 24"–28" are packaged 15 pair per box.

X-Pack (X): Slides, rails, and mounting screws are packaged in one box.

Slide lengths 12"–22" are packaged 10 pair per box. Slide lengths 24"–28" are packaged 5 pair per box.

Specifications

Slide members: Cold rolled steel Ball retainers: Cold rolled steel Ball bearings: Polymer

Ban bearings: 1 orynne

RoHS compliant

Note: Specifications, materials, prices, terms, and delivery are subject to change without notice.



ACCURIDE INTERNATIONAL INC.

12311 Shoemaker Avenue Santa Fe Springs, CA 90670

TEL (562) 903-0200 FAX (562) 903-0208 www.accuride.com

Manufacturing, Engineering, and Sales

United States • Germany • Japan • Mexico • United Kingdom • China

 $Copyright @ 2007\ Accuride\ International\ Inc.\ 3700-9013(1030)-MK015-R8-0414$