

**MODEL 1532** 

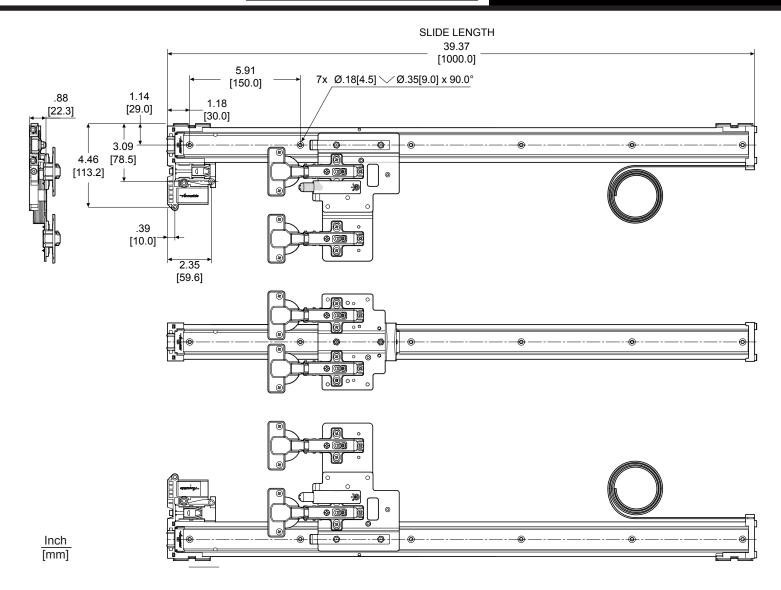
Anti-Rak Cable System Pocket Door Slide Up to 100 lb.[45kg] Capacity **Applications:** Vertically mounted concealed doors for office/residential storage cabinets, entertainment centers, and armoires.

This product is covered by U.S. (4,974,912) and various foreign patents issued and/or pending.

1532

QUICK REFERENCE

Door Sizes: Max Height: 118"[3000mm] Max Width: 39"[1000mm] Thickness: 3/4"[19.05mm] –1 1/4"[31.8mm] Length: Cut to length Load: Maximum 100 lbs.[45kg] per door For vertical use only with Anti-Rak cable system



Material Door Sizes	Aluminum Maximum Door Height 118in. [3000mm] Maximum Door Width 39in. [1000mm] Maximum Door Thickness 1.25in. [31.8mm]	Temperature	-4°F to 158°F [-20°C to +70°C]		
Load	Maximum Door Weight 100lbs. [45kg]				
Hardware	Slides, cables, and mounting screws provided.	NOTE:	Not suitable for flat mounting		
Features	Soft close hinge damping Cut to length rail - Utilizes 115RC Linear Track System and recirculating ball carriage	NOTE:	Door retracts 5.18in. [131.5 mm] less than slide length		
	Cable system for synchronized slide operation		RoHS compliant.		

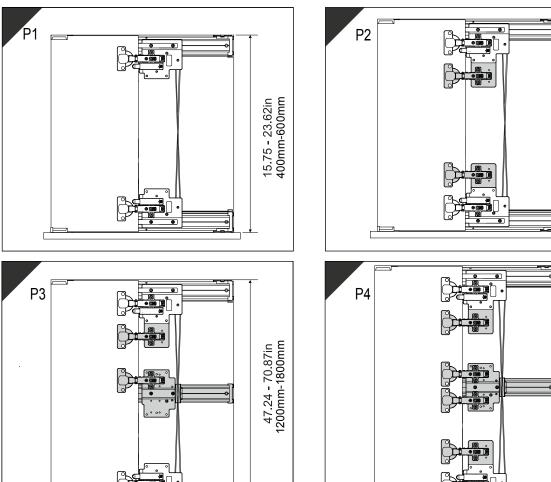
1532	Door Height		Door Fit/Thickness		
AL1532	XX		xx		
	P1	15.75 - 23.62 [400 - 600]	PO – Partial Overlay	<.75 [<19.0]	
	P2	23.62 - 47.24 [600 - 1200]	SI – Slim Inset	.75811 [19.0 - 20.6]	
	P3	47.24 - 70.87 [1200 - 1800]	TI – Thick Inset	. <b>811 - 1.25</b> [20.6 - 31.8]	
	P4	70.87 - 118.11 [1800 - 3000]			

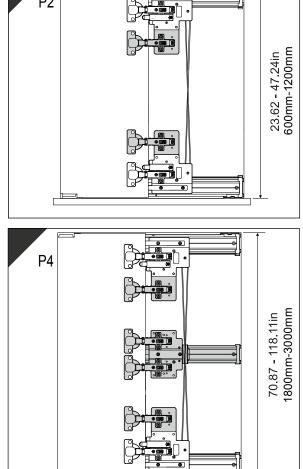
## Each pack contains the following items:

Г

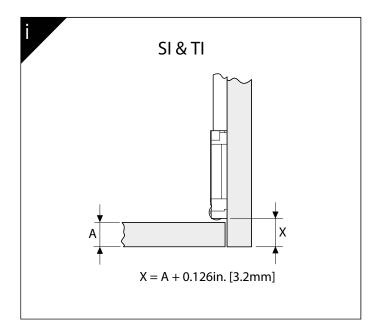
P1 - P4	Door Height	No of Hinges	Top/Bottom Slides	Center Slide	Extension Bracket(s)	Description
P1	15.75 - 23.62in 400 - 600 mm	2	1	-	-	Top and bottom slides with hinges, fixing screws for rails/hinges/brackets - for doors 23.62in [600mm] tall or less.
P2	23.62 - 47.24in 600 - 1200 mm	4	1	-	2	P1 plus additional hinges on top and bottom- for doors between 23.62in [600mm] and 47.34in [1200mm].
P3	47.24 - 70.87in 1200 - 1800 mm	4	1	1	1	P1 plus an additional center slide, 2 hinges on top slide, 1 center, 1 at bottom for doors between 47.24in.[1200mm] and 70.87in.[1800mm].
P4	<b>70.87 - 118.11in</b> 1800 - 3000 mm	6	1	1	2	P1 plus an additional center slide, 2 hinges on top slide, 2 center, 2 at bottom for doors between 70.87[1800mm] and 118.11 [3000mm].

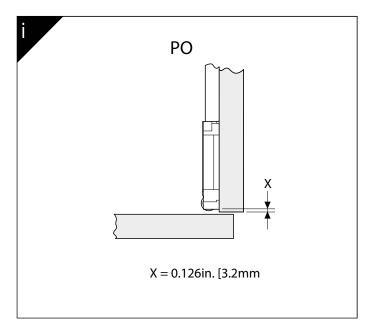
Г

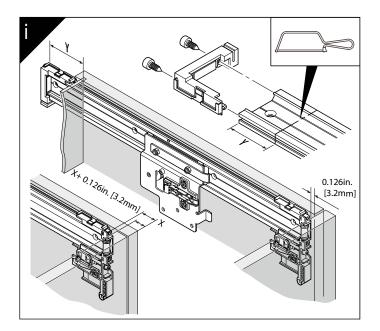


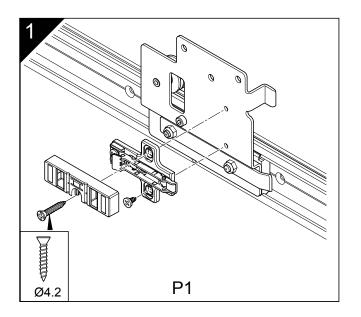


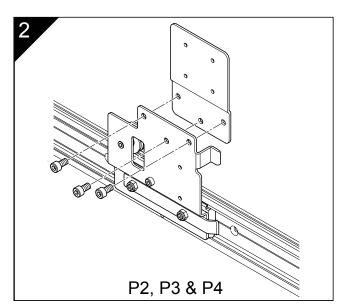
**NOTE**: All fixing positions must be used to achieve maximum load rating.

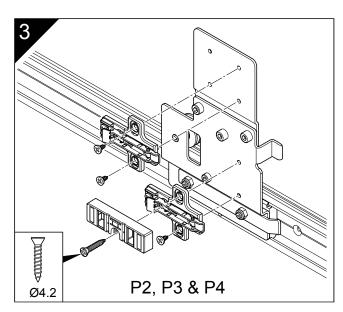


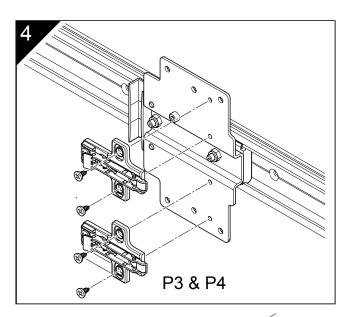


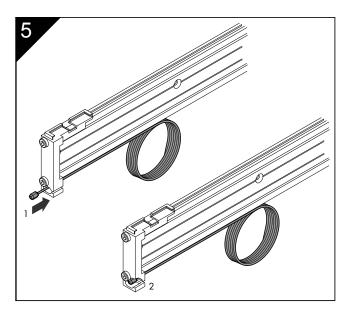


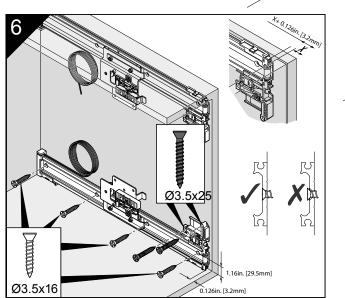






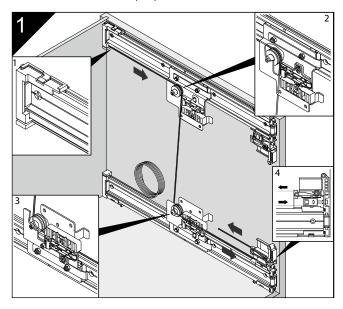


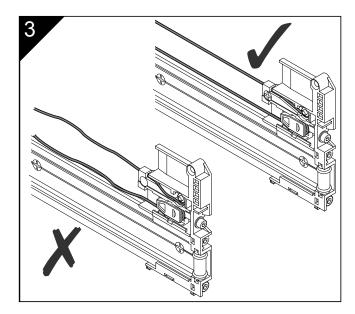


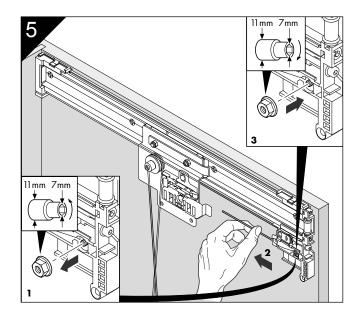


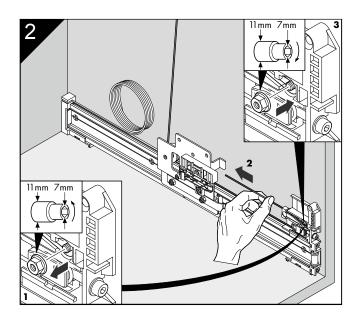
## **Cable Installation**

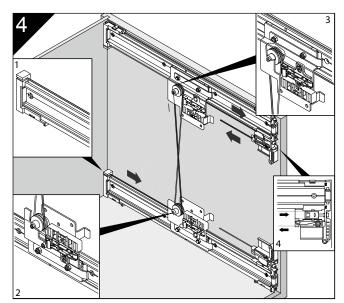
Adjust Cable to give light tension. **NOTE:** Do not remove (cut) excess cable.

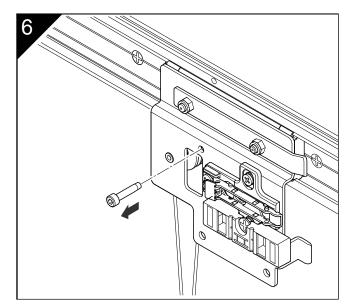


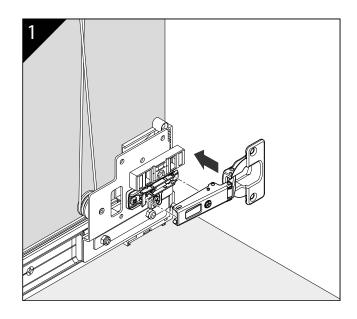


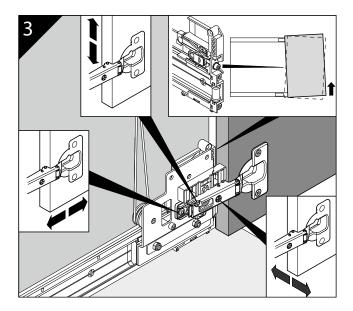


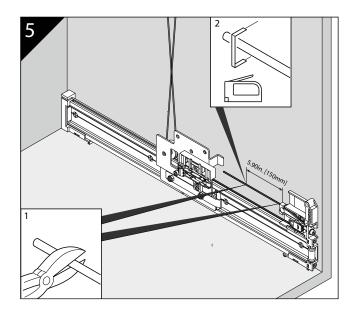


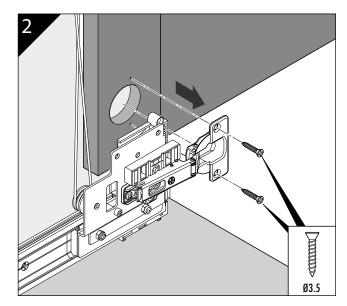


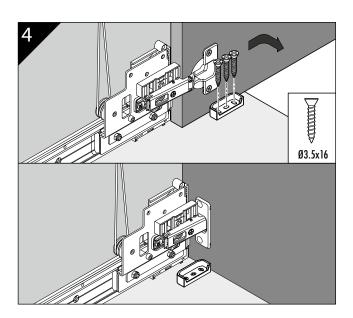


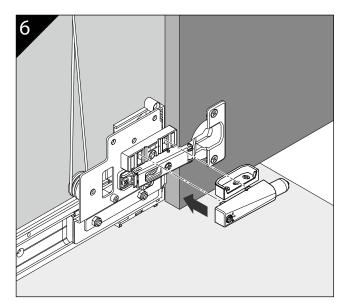


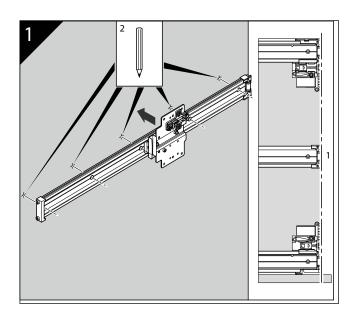


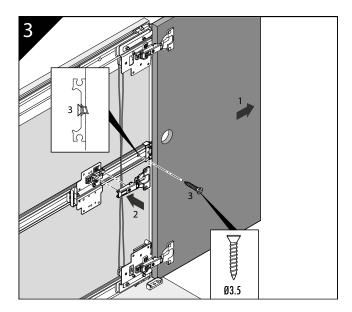


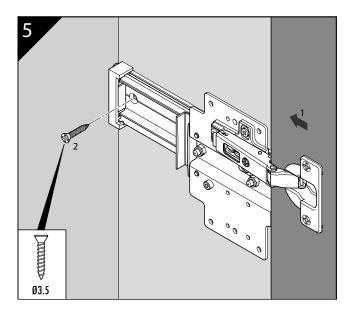


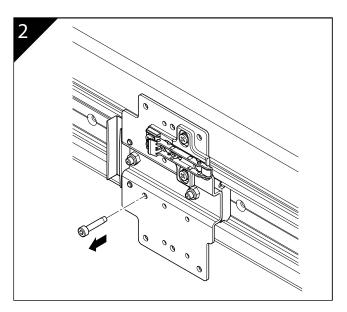


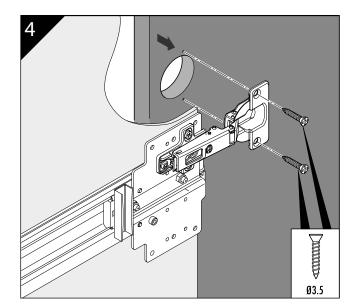


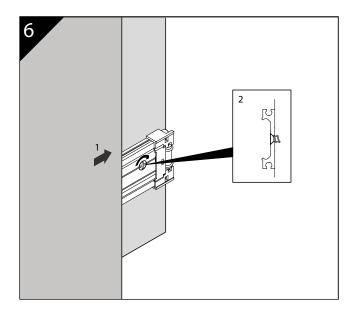


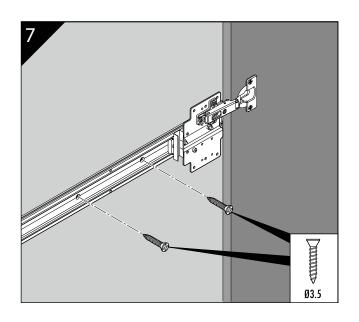


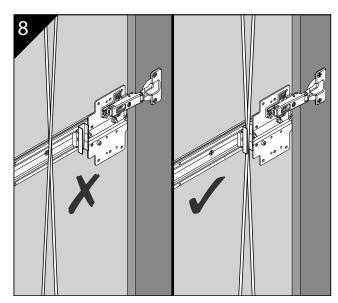






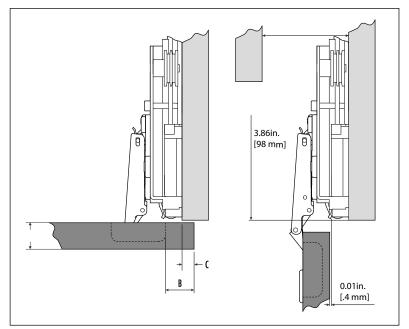




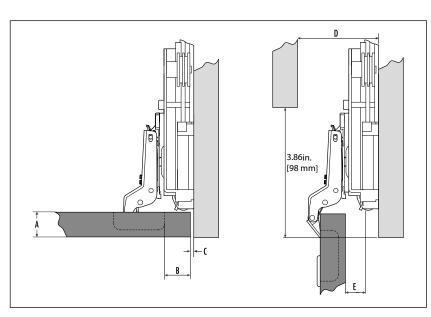


# Partial Overlay

1532							
PO Partial Overlay							
in. [mm]							
	А	В	С	D			
1.57[40.0]	1.57[40.0] .75[19.0]		.46[11.7]	2.36[60.0]			



Inset



	in. [mm]					
1532	- Contraction	A	В	С	D	E
SI Slim Inset	1.38[35.0]	.75[19.0]	.31[8.0]	.09[2.3]	2.00[50.8]	.05[1.4]
	1.38[35.0]	.81[20.6]	.35[9.0]	.07[1.8]	2.00[50.8]	.01[0.3]
		.75[19.0]	.59[15.0]	.09[2.3]	2.36[60]	.57[14.4]
Т	1.57[40.0]	.81[20.6]	.59[15.0]	.09[2.3]	2.36[60]	.50[12.8]
Thick Inset		.87[22.2]	.59[15.0]	.09[2.3]	2.36[60]	.44[11.2]
		.94[23.8]	.59[15.0]	.09[2.3]	2.36[60]	.38[9.6]
		1.00[25.4]	.59[15.0]	.09[2.3]	2.36[60]	.31[8.0]
		1.06[27.0]	.59[15.0]	.09[2.3]	2.36[60]	.25[6.4]
		1.13[28.6]	.59[15.0]	.09[2.3]	2.36[60]	.19[4.8]
		1.19[30.2]	.59[15.0]	.09[2.3]	2.36[60]	.12[3.2]
		1.25[31.8]	.59[15.0]	.09[2.3]	2.36[60]	.06[1.6]

### 1 Kit Per Box

#### Pack 1 (Door Height 15"-23")

2 Hinges 1 Top/Bottom Slide

#### Pack 2 (Door Height 23"-47")

4 Hinges

- 1 Top/Bottom Slide 2 Extension Brackets
- 2 Extension Dracke

#### Pack 3 (Door Height 47"-70")

- 4 Hinges
- 1 Top/Bottom Slides
- 1 Center SlideEach
- 1 Extension Bracket


#### Pack 4 (Door Height 70"-118")

- 6 Hinges
- 1 Top/Bottom Slide
- 1 Center Slide
- 2 Extension Brackets

### **Ordering Instructions**

Complete your slide order for Accuride Flipper Door Slide® Model 1532 by specifying the following:

Note: Each Door Requires 1 Kit



\*Slides come in a standard 40" length. Slides can be cut to length.

\*\* Pack is determined by Door Height. Refer to "packaging" for more information.

#### **Specifications**

1 Kit Per Door.

RoHS compliant.

Note: Specifications, materials, prices, terms, and delivery are subject to change without notice.

Accuride

#### ACCURIDE INTERNATIONAL INC.

12311 Shoemaker Avenue Santa Fe Springs, CA 90670 TEL (562) 903-0200 FAX (562) 903-0208 www.accuride.com Manufacturing, Engineering, and Sales United States • Germany • Japan • Mexico • United Kingdom • China

Copyright © 2023 Accuride International Inc. 3700-9611-AL1532-V1-1123